DATA SHEET



Numerical control

VisiTouch 19 VisiTouch 19 MX

VisiTouch 19 is an outstanding numerical control for pressbrakes composed of two main hardware elements:

- A programming console with 19" modern streamlined glass surface touch screen, generally attached to a swiveling arm.
- A Numerical Control in an all-in-one housing, placed inside the electrical cabinet, with analog and digital I/ Os, sufficient to control 4 axes, typically Y1, Y2, X and R. For more complex machines, additional axes and I/O can be added via two CANopen® or one EtherCAT® field buses.



VisiTouch 19 is available in two versions:

- VisiTouch 19 with graphical profile drawing (Touch Profile) and precise 2D program creation.
- VisiTouch 19 MX with 3D visualization, 3D import and full automatic solutions.

In addition to all the features available to control simple as well most sophisticated press brakes, VisiTouch offers also an open system allowing customization.

Main CNC and HMI features

Main features

Based on CybTouch software with a very user friendly HMI thanks intuitive programming and an ease to set up with dedicated wizards (auto-tuning).

All kinematics available for X, Xrelatives, Xslave, R, Rslave, and Z axes. For Back and Front multiples gauges. For bending aids.

Axis control through CANOpen with wide configuration capabilities.

Open system through customizable «User Cycles» and plug-in software modules.

Customizable User buttons for the machine operator.

High-end features

Full 3D visualisation and simulation.

Parts management with DXF flat pattern and 3D format files import.

Automatic solutions of complex parts: automatic bend sequencing, gauging, toolig and auto segmentation.

Running under Windows 7 for multitasking and networking.

All bending aid kinematics available. Back and Front multiples sets.

Angle measurement.

Software open features

PLC functionalities.

Interactions with the beam cycle.

Custom auxiliary functions. integration based on «UserCycles» for real time part and on plug-in for HMI part.

Custom User buttons.

Technical Characteristics - VisiTouch 19 programming Console

TFT screen	18.5" wide TFT 16:9
Resolution	1366 x 768, 24 bits (WXGA)
Touch screen	Multi-touch 10 fingers
USB ports	1 x USB 2.0, 0.5 A current capability each
Power Supply	+24Vpc @ 0.48A max.
Seal	IP65 - front side only
Handle	Included
Operating conditions	Min. 5° Celsius, max. 40° Celsius. If the ambient temperature approaches or exceeds 40° Celsius, it is advisable to install special ventilation, or even air-conditioning. Relative humidity (10 to 85% non-condensing).
Weight	
Languages	Chinese (simplified and traditional), Croatian, Czech, Danish, English (reference language), French, German, Hungarian, Italian, Polish, Russian, Slovenian, Spanish, Turkish.

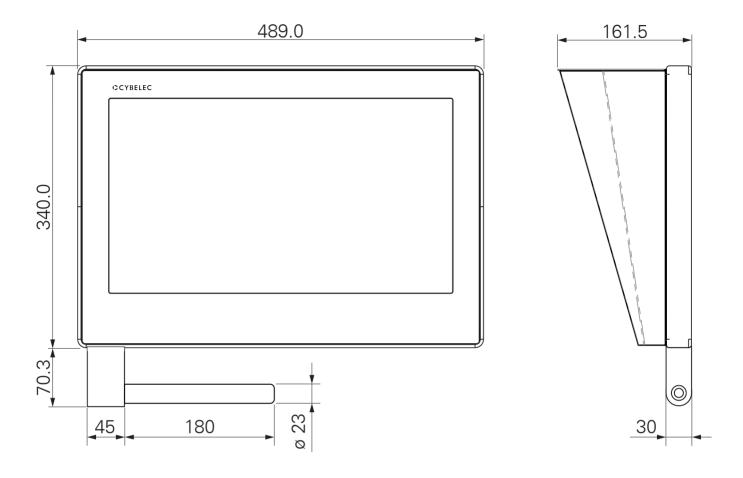


Technical Characteristics - CybCNC3 controls

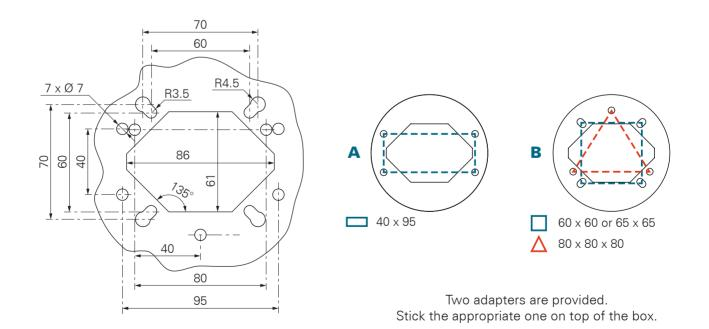
			CybCNC3 2D	CybCNC3 MX (3D)
Processor Unit	Model Graphic RAM Cooling	@1.0 GHz ATI Radeon 4 GB DDR3 F	on T40E Dual core HD series built-in RAM t sink, FAN less	Intel Atom x7-E3950 Quad core @1.6GHz Intel Gen 9LP Graphics 8 GB DDR3 RAM Passive Heat sink, FAN less
Mass Storage	Capacity Interface		ST memory card	32 GB CFAST memory card SATA
Display Interface	1	DVI	Up to 1920x1200, single	e-link DVI-D interface
Communication Port HMI non Realtime		LAN USB	1 Gigabit Ethernet, RJ-4 4 USB 2.0 port	45 (10/100/1000)
Operating temperature		0 - 40°C		
Power Supply (Numeric Control)	cal	+24VDC	@0.4A typ.(CN without	I/O – X1 connector)
RTC – Calendar Clock		Battery	Lithium CR2032 / 3V @	225mA/h
I/O Processor		ARM Cortex	M7 series	
Digital Input		32	4mA typ. according to Isolation 2kV Filtering – debouncing a	IEC61131-2 type 1 & 3 and deglitching (by step of 250µs)
Digital Output		16 8	3A typ. /5A max. accord Isolation 2kV Overvoltage and Short	cording to IEC61131-2 type 3 ding to IEC61131-2 type 3 circuit protection and no 24V IO power supply
Analog Input		4	Unifilar or differential Resolution 0-10V 12-bi	t (11-bit + sign)
Analog Output		6	state	t (11-bit + sign), output at 0Vin fault / capacitive load 2.2nF max
Analog Voltage Referen	ice	1	Unifilar Voltage 10.000 V ±3m	V @ 50mA max.
Encoder Interface		4	Frequency 500 kH 5 MHz	PNP/NPN or differential z (signal A/B) (signal A/Ā/B/B) ⁄ @ 1.0A (typically 4x 250mA)
Power Supply (Digital Ir Outputs)	nputs/	+24Vpc @ 20A max.		
Serial Communication		1	RS-232C/RS-485, D-sub Data flow 115kbps	o 9-pin male
Fieldbus Interface		2 CAN 1 EtherCAT	1Mbps CAN 2.0 A, RJ-4 100Mbps EtherCAT, RJ-	-

Dimensions

Console version



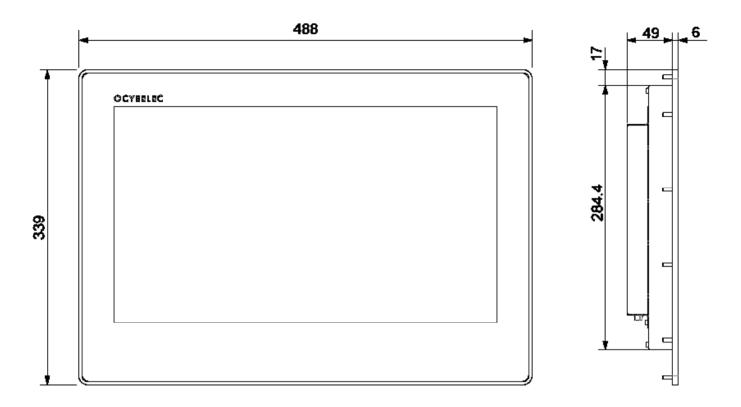
Attachment dimensions



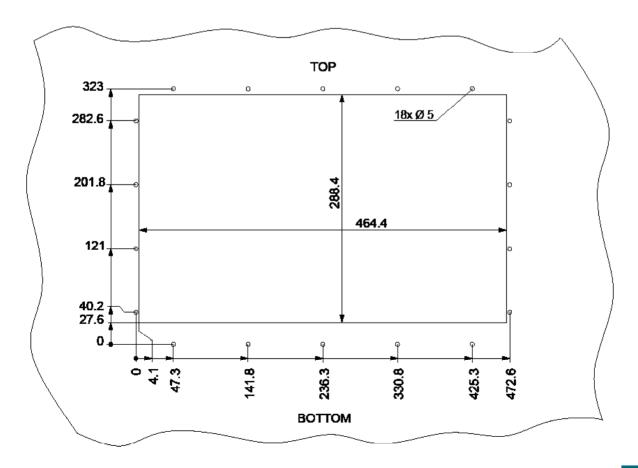


Dimensions

Panel version



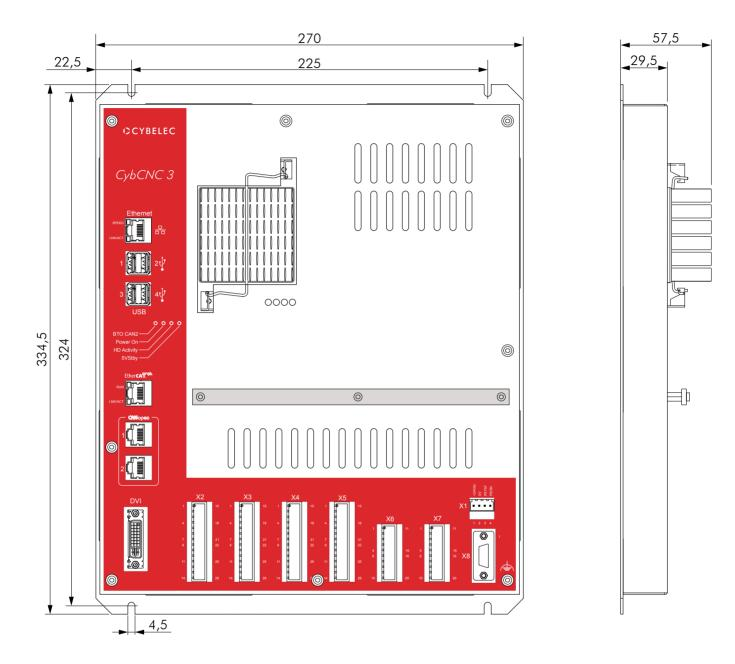
Integrating opening dimensions





Dimensions

CybCNC3 controls





Programming Console

S-VST-19	Console 19" with glass touchscreen (capacitive)
S-VST-19/P	Panel 19" with glass touchscreen (capacitive)

CybCNC3 controls

S-CNC-34PS2	CNC unit, 4 axes (Y1, Y2, 2 axes), PS-2D license
S-CNC-34PS3	CNC unit, 4 axes (Y1, Y2, 2 axes), PS-MX license (3D)

CybMVA modules

S-MVA-C2	Compact, 2 additional axes (require 2 axes licenses)
S-MVA-MF2	Multi, Y1, Y2 valves control with feedback and 2 additional axes
	(require 2 axes licenses)
S-MVA-M4	Multi, 4 additional axes (require 4 axes licenses)
S-MVA-MF4	Multi, Y1, Y2 valves control with feedback and 4 additional axes
	(require 4 axes licenses)
S-MVA-M6	Multi, 6 additional axes (require 6 axes licenses)
S-MVA-MF6	Multi, Y1, Y2 valves control with feedback and 6 additional axes
	(require 6 axes licenses)
S-MVA-M8	Multi, 8 additional axes (require 8 axes licenses)
S-MVA-MF8	Multi, valve control with feedback and 8 additional axes
	(requiring axes licenses)

Optional software licenses

S-OFT-A3	Additional axis license
S-OFT-E5	Additional user IO license; 4DI/4DO/1AI/1AO
S-OFT-E2_E3	Bending aids and sheet support (require axes licenses)
S-OFT-E3	Sheet support (require axes licenses)
S-OFT-E4	Angle measurement
S-OFT-H5	Tandem management
S-OFT-VST	Offline software license, VisiTouch (2D)
S-OFT-VST_MX	Offline software license, VisiTouch MX (3D)
S-OFT-IMPORT	Import license, DXF flat, IGES, STEP, SAT, X_T

Wires

S-CNF-DVID0750	DVI wire 7.5m, according to Cybelec specs
S-CNF-US2AB0750	USB 2.0 extension wire, 7.5m, according to Cybelec specs



All specifications are subject to modification without notice VisiTouch™, all rights reserved © Cybelec S.A. 2019 Cybelec S.A. • Rue des Uttins 27 • CH-1401 Yverdon-les-Bains • Switzerland info@cybelec.ch • www.cybelec.ch Tel. +41 24 447 02 00 • Fax +41 24 447 02 01

